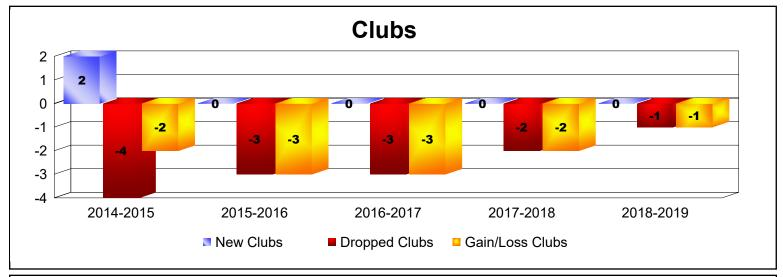
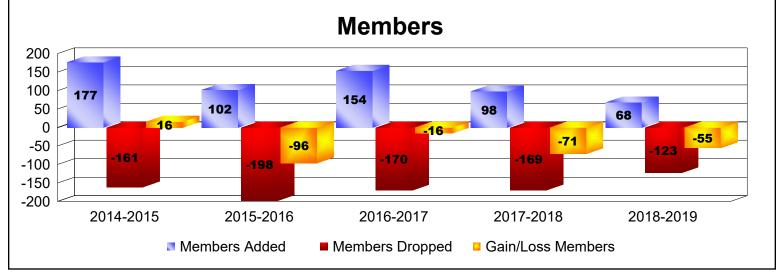
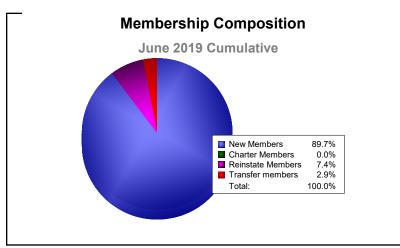
District 7 I

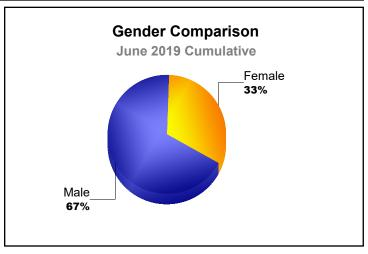
As of June 2019 Cumulative

Year	New Clubs	Dropped Clubs	Gain/ Loss Clubs	New Members	Charter Members	Reinstate Members	Transfer Members	Total Member Added	Total Members Dropped	Gain/ Loss Members
2014-2015	2	-4	-2	116	48	3	10	177	-161	16
2015-2016	0	-3	-3	93	0	9	0	102	-198	-96
2016-2017	0	-3	-3	130	1	10	13	154	-170	-16
2017-2018	0	-2	-2	83	1	2	12	98	-169	-71
2018-2019	0	-1	-1	61	0	5	2	68	-123	-55
Average	0	-3	-2	97	10	6	7	120	-164	-44









MBR0065 Page 1 of 1 10/23/2019 1:29:22PM